GILMORE PLACE

MORE OF EVERYTHING YOU CAN IMAGINE

Imagine your every need integrated into one truly magnificent location. Gilmore Place offers the effortless convergence of luxuriously appointed homes with modern shops, dining, and office space. Situated in the accessible and thriving Brentwood community, Gilmore Place is a masterpiece of lifestyle, commerce, recreation, and much more.



MORE IN ONE LOCATION

Gilmore Place is conveniently nestled on the western gateway to Burnaby. With Gilmore SkyTrain Station at its core, the vibrant community will serve as a destination for neighbouring cities, passers-by and residents alike. Stroll through pedestrian mews and shopping areas, pick up fresh groceries, or dine out with friends. Make yourself at home in the neighbourhood or easily transit to new and exciting locations. Live above your own urban hub, at the centre of it all.

> 15 MIN TO DOWNTOWN VANCOUVER From Gilmore SkyTrain Station

GILMORE SKYTRAIN STATION Integrated with Gilmore Place

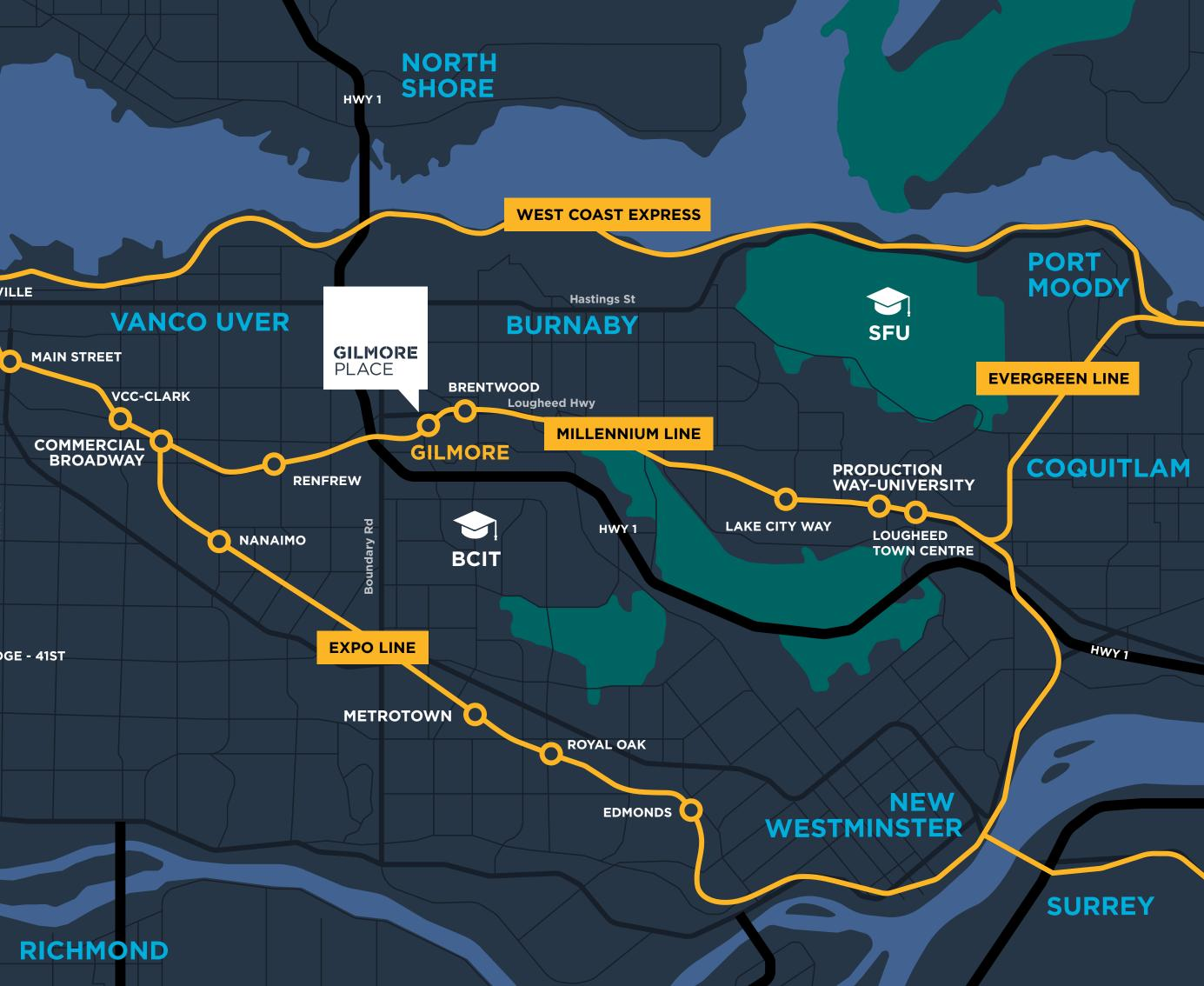
TRANS-CANADA HIGHWAY 1 Easy access to the Lower Mainland



MORE ACCESS

With a multitude of transit possibilities, the location of Gilmore Place in thriving Burnaby gives you the ability to travel throughout the Lower Mainland with ease. Hop on the Millennium Line, and you'll arrive in downtown Vancouver within minutes. Merge onto Highway 1, and reach the North Shore before you know it. At Gilmore Place, you're never far from where you need to be.

DOWNTOWN GRANVILLE



OLYMPIC VILLAGE

OAKRIDGE - 41ST

CANADA LINE


YVR AIRPORT

BRIDGEPORT

MORE TO LIVE

An unrivaled collection of expertly designed indoor and outdoor spaces spans more than 75,000 square feet over multiple floors at Gilmore Place. Living here means having the activities you love right at your fingertips. Everything you could ever need – from a professionally equipped fitness centre and multiple pools, to a dual-lane bowling alley, 35th floor Sky Lounge, and even a rooftop dog park – means that it's not going to be a question of what to do, but what to do next.





MORE WELLNESS

Take a step back from the pace of modern life, and give yourself time to nurture your own being. Whether that means soaking in the benefits of a hydrotherapy pool, swimming laps, or relaxing in one of the steam rooms, Gilmore Place is designed to inspire health and wellness.



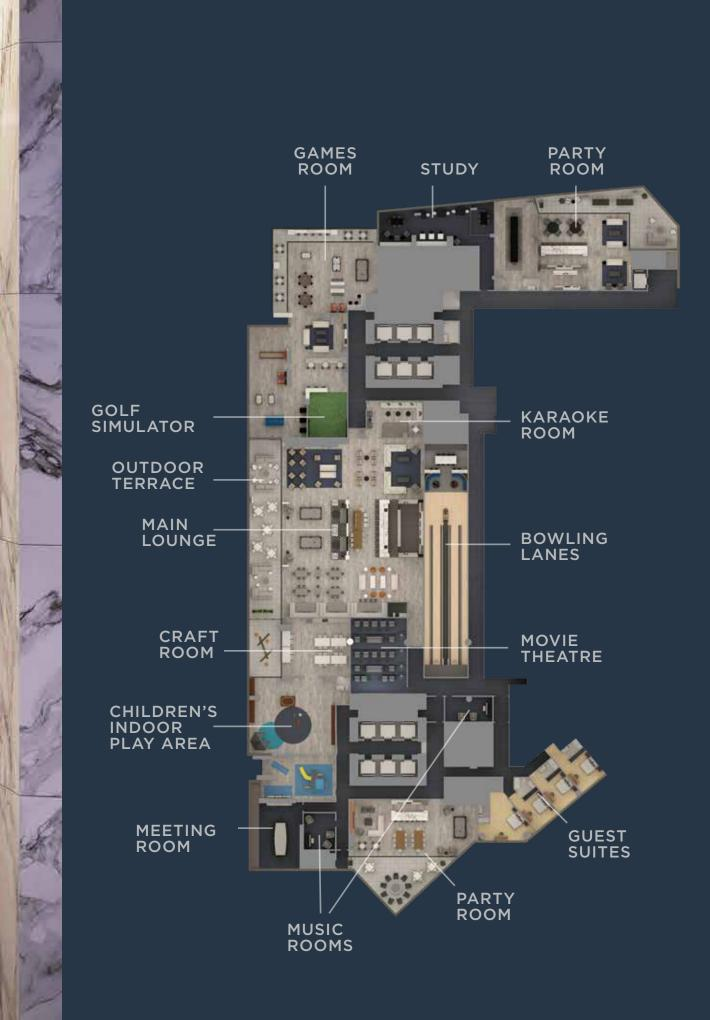


DISCOVER NEW INTERESTS AND HOBBIES YOU'VE NEVER EVEN DREAMED OF AT GILMORE PLACE. PICK UP A GAME OF BASKETBALL WITH FRIENDS, OR TINKER ON YOUR LATEST PROJECT IN THE DESIGNATED WORKSHOP. GET OUTSIDE WITH YOUR FOUR-LEGGED COMPANION AND PLAY FETCH AT THE ROOFTOP DOG PARK.

MORE SOCIAL

Impress your guests in one of the well-appointed party rooms, hit the digital links with friends in the golf simulator, or sing your heart out in the karaoke room. Take advantage of the catering kitchen for your next social gathering. Watch a movie in the private theatre. Let your children scale the wall of the indoor climbing gym. Invite out-of-town relatives to stay in one of the guest suites. It's all here for you at Gilmore Place.







MORE FUN

No matter the night of the week, the mood you are in, or who you might be entertaining, the luxurious social spaces at Gilmore Place offer a relaxed atmosphere for socializing with friends, family, and neighbours. Prepare a feast in one of the BBQ areas, and enjoy your meal next to the outdoor fireplace. Join a friendly game at the bocce courts, or curl up with a book and soak in the sunshine by the outdoor pool. There's no end to the fun you can find and create at Gilmore Place.





STARGAZE FROM THE HOT TUB, RECOUNT STORIES BY THE FIRE PIT, OR TEST OUT YOUR GREEN THUMB IN THE URBAN GARDEN PLOTS.

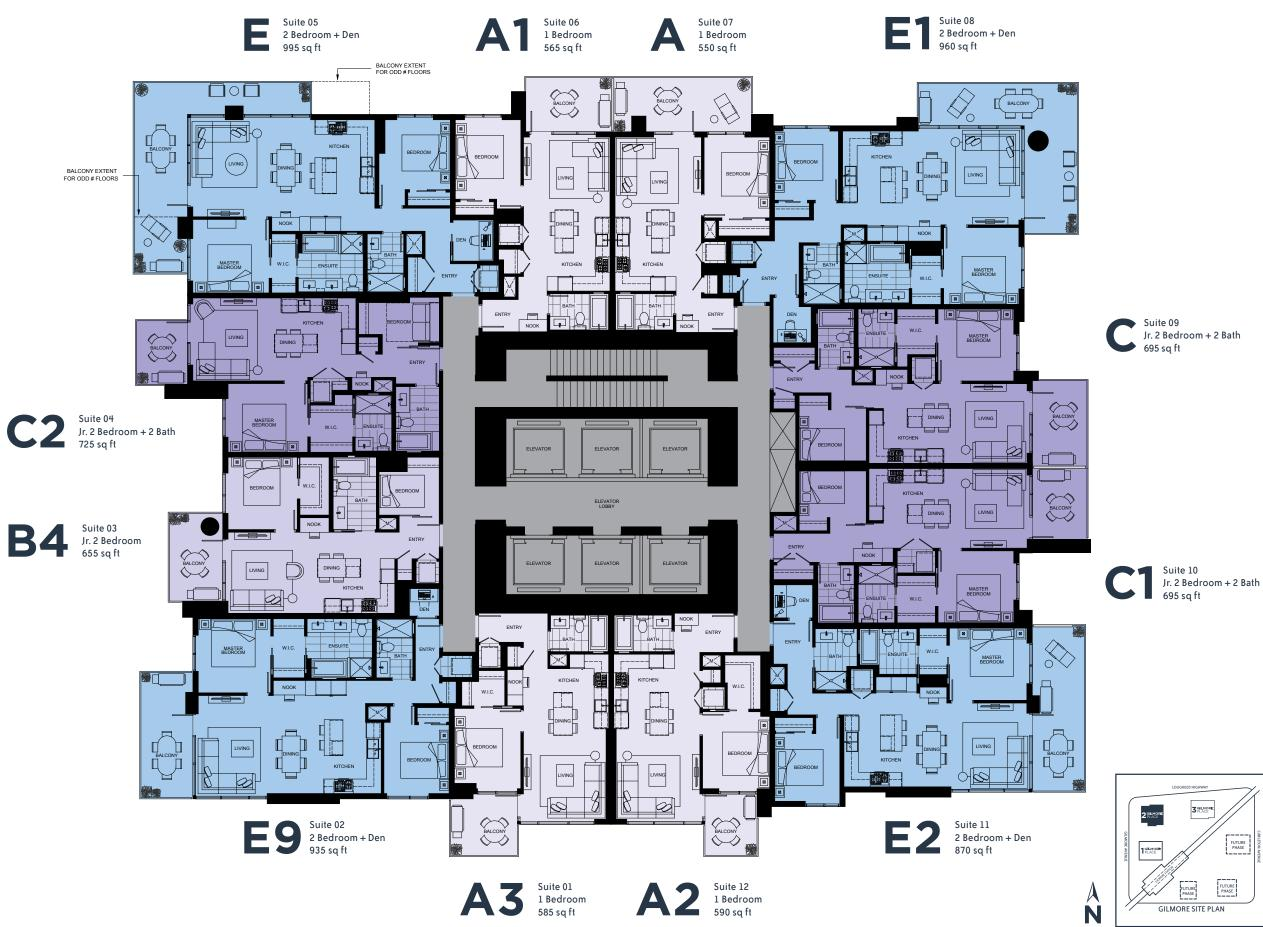
MORE





8th - 34th Floor



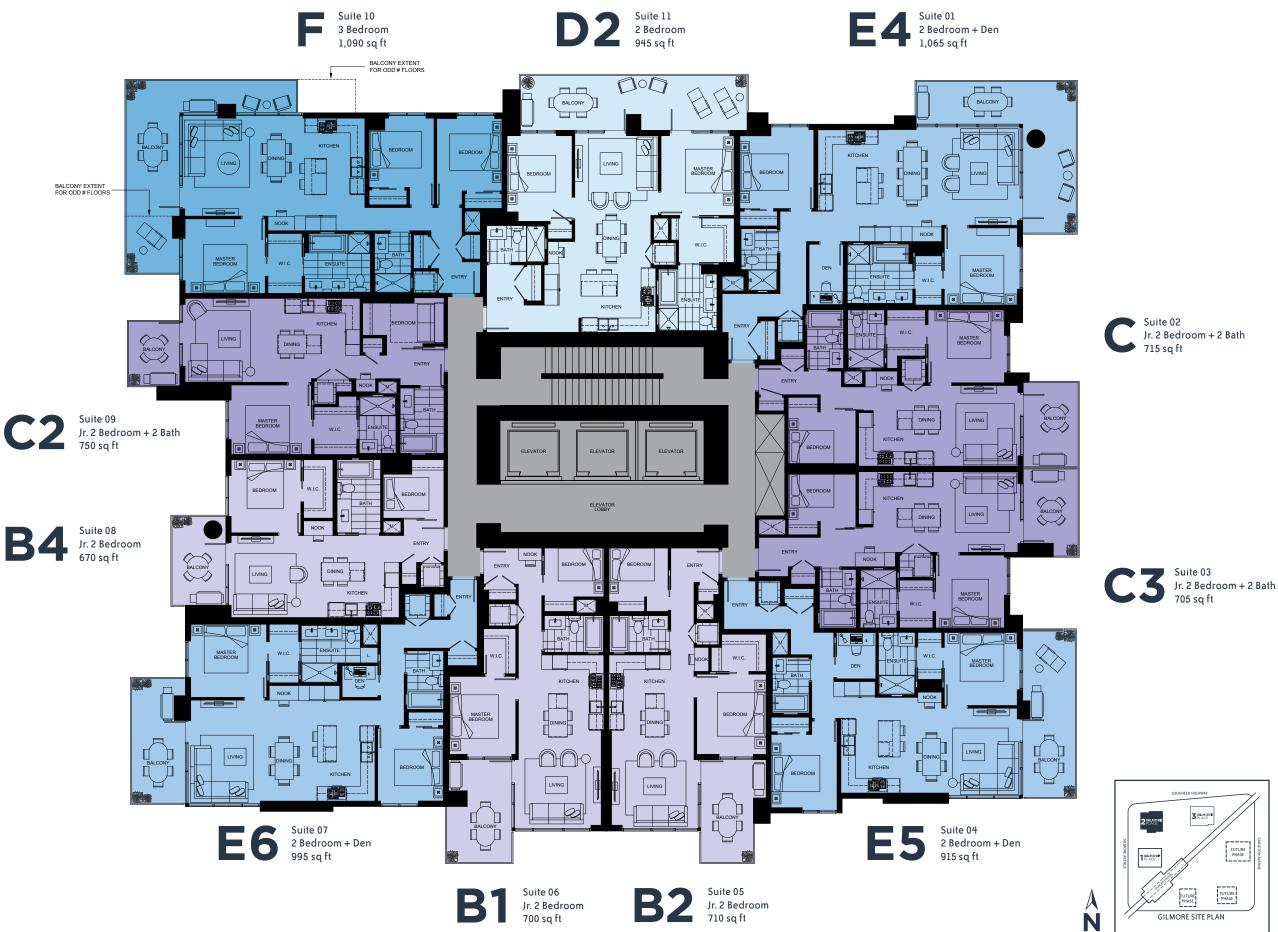




2 GILMORE PLACE

41st - 59th Floor

Jr. 2 Bedroom Jr. 2 Bedroom + 2 Bath 2 Bedroom 2 Bedroom + Den 3 Bedroom



onni



PLAN A | 1 BEDROOM

UNITS	606, 707 - 3407, 3506
Indoor:	545 - 550 sq ft (approx)
Outdoor:	140 sq ft (approx)

2 GILMORE PLACE







7TH - 34TH FLOOR



6TH FLOOR



LIST OF APPLIANCES:

- 1. 24" Integrated Blomberg Fridge
- 2. 24" Fulgor Milano 4 Burner Gas Cooktop
- 3. 24" Faber Cristal Hoodfan
- 4. 24" Fulgor Milano Convection Wall Oven
- 5. Panasonic Microwave
- 6. Integrated Blomberg Dishwasher
- 7. Sink Disposal
- 8. High-Efficiency Full Size Whirlpool Washer and Dryer
- 9. Pantry

The floorplans, square footage, dimensions, design and configuration of the strata lots and project are approximate and/or artist's interpretation only and may differ from what is shown. Final dimensions, square footage, and configuration shall be determined by the final strata plans. Final floorplans may be the mirror image of the floorplans shown above. Refer to architectural drawings. The developer reserves the right to make changes without notice to the floorplans, ceiling heights, project design, landscaping plans, appliances, specifications, and features. E&O.E.





PLAN B4 JR. 2 BEDROOM

UNITS Indoor: 602, 703 - 3403, 3502, 3607, 3708 - 5908

655 - 710 sq ft (approx)

Outdoor: 90 sq ft (approx)



-10

-09

-07

604

603

601

-01

-02

-03

-04

607

608

609

610

-11

38TH - 39TH FLOOR

605 606

6TH FLOOR

06 -05 LAYOUT CONFIGURATION FOR UNITS #3502 & #3607

-11

-

06 -05

41ST - 59TH FLOOR

-10

-09

-07

2 GILMORE PLACE

NORTH

-01

-02

-03

-04



3701 3702 3703 3704

37TH FLOOR



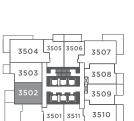
- 1. 24" Integrated Blomberg Fridge
- 2. 24" Fulgor Milano 5 Burner Gas Cooktop
- 3. 24" Faber Cristal Hoodfan
- 4. 24" Fulgor Milano Convection Wall Oven
- 5. Panasonic Microwave
- 6. Integrated Blomberg Dishwasher
- 7. Sink Disposal
- 8. High-Efficiency Full Size Whirlpool Washer and Dryer
- 9. Pantry

4010	4011	4001
4009		4002
4008		4003
4007	4006 4005	4004
10		

40TH FLOOR

-05 -08 -06 -07--04 . -09 -10 -02 -01 -12 -11

7TH - 34TH FLOOR



35TH FLOOR

R

The floorplans, square footage, dimensions, design and configuration of the strata lots and project are approximate and/or artist's interpretation only and may differ from what is shown. Final dimensions, square footage, and configuration shall be determined by the final strata plans. Final floorplans may be the mirror image of the floorplans shown above. Refer to architectural drawings. The developer reserves the right to make changes without notice to the floorplans, ceiling heights, project design, landscaping plans, appliances, specifications, and features. E.&O.E.



PLAN C1 JR. 2 BEDROOM + 2 BATH

UNITS Indoor:

609, 710 - 3410, 3509, 3603 - 4003 695 - 710 sq ft (approx) 80 - 145 sq ft (approx)

Outdoor:

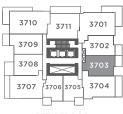
4010 4009 PRIVACY SCREEN 4008 6 4007 BEDROOM 4 KITCHEN BALCON -10 \boxtimes 6 0 DINING LIVING -09 -08 -07 -06 ENTRY 9 NOOK 8 3710 BATH MASTER 3709 BEDROOM ENSUITE W.I.C. 3708 3707 _

> PATIO EXTENT FOR UNIT #609

> > DOOR LOCATION FOR UNIT #609



38TH - 39TH FLOOR





LIST OF APPLIANCES:

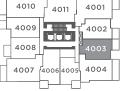
- 1. 24" Integrated Blomberg Fridge
- 2. 24" Fulgor Milano 4 Burner Gas Cooktop
- 3. 24" Faber Cristal Hoodfan
- 4. 24" Fulgor Milano Convection Wall Oven
- 5. Panasonic Microwave
- 6. Integrated Blomberg Dishwasher
- 7. Sink Disposal
- 8. High-Efficiency Full Size Whirlpool Washer and Dryer
- 9. Pantry



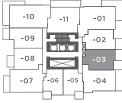


7TH - 34TH FLOOR

NORTH



2 GILMORE PLACE



37TH FLOOR

3511 3501



7

The floorplans, square footage, dimensions, design and configuration of the strata lots and project are approximate and/or artist's interpretation only and may differ from what is shown. Final dimensions, square footage, and configuration shall be determined by the final strata plans. Final floorplans may be the mirror image of the floorplans shown above. Refer to architectural drawings. The developer reserves the right to make changes without notice to the floorplans, ceiling heights, project design, landscaping plans, appliances, specifications, and features. E.&O.E.

R



PLAN D2 | 2 BEDROOM

 \boxtimes

 \boxtimes

BATH

ENTRY

BEDROOM

ΝΟΟΚ

9

0

0

UNITS Indoor: Outdoor:

3610, 3711 - 5911 945 sq ft (approx) 230 sq ft (approx)

BALCONY

LIVING

DINING

6

6

KITCHEN

7



MASTER

BEDROOM

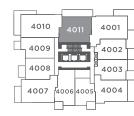
W.I.C.

ENSUITE

8

4

_ _ _ _ _



-05 -06

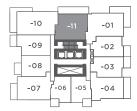
NORTH

-01

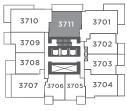
-02

-03 -04

40TH FLOOR



38TH - 39TH FLOOR



37TH FLOOR

	1			
360	9 36	510	3601	μ
360	08		3602	
360	⁰⁷ - 🔼		3603	
	3606	3605	3604	
		·		
36TH FLOOR				

LIST OF APPLIANCES:

- 1. 2 X 24" Integrated Blomberg Fridge
- 2. 30" Fulgor Milano 5 Burner Gas Cooktop
- 3. 30" Faber Cristal Hoodfan
- 4. 30" Fulgor Milano Convection Wall Oven
- 5. Panasonic Microwave
- 6. Integrated Blomberg Dishwasher
- 7. Sink Disposal
- 8. High-Efficiency Full Size Whirlpool Washer and Dryer
- 9. Pantry

The floorplans, square footage, dimensions, design and configuration of the strata lots and project are approximate and/or artist's interpretation only and may differ from what is shown. Final dimensions, square footage, and configuration shall be determined by the final strata plans. Final floorplans may be the mirror image of the floorplans shown above. Refer to architectural drawings. The developer reserves the right to make changes without notice to the floorplans, ceiling heights, project design, landscaping plans, appliances, specifications, and features. E&O.E.





PLAN E4 2 BEDROOM + DEN

UNIT	
Indoor:	
Outdoor:	

3601 - 5901 1,065 sq ft (approx) 285 sq ft (approx)





LIST OF APPLIANCES:

- 1. 2 X 24" Integrated Blomberg Fridge
- 2. 30" Fulgor Milano 5 Burner Gas Cooktop
- 3. 30" Faber Cristal Hoodfan
- 4. 30" Fulgor Milano Convection Wall Oven
- 5. Panasonic Microwave
- 6. Integrated Blomberg Dishwasher
- 7. Sink Disposal
- 8. High-Efficiency Full Size Whirlpool Washer and Dryer
- 9. Pantry

3609 3610 3601 3608 3602 3602 3607 3603 3603		ſ			1		_
	3609		36	10		3601	μ
╶╶╌╴┦┖═╤┛┠╹┈┈┤┐	3608		-		لر لم	3602	'n
3606 3605 3604	3607	-1	\geq	\leq	Ø	3603	
╧╧┾┓╧┎┾╍═╧╝		36	606	3605		3604	



3710 3711 3709 3702 3708 3703 3704 3707 3706 3705

40TH FLOOR

37TH FLOOR



38TH - 39TH FLOOR

41ST - 59TH FLOOR

-11

-06

-05

-02

-03

-04

-10

-09

-08

-07

The floorplans, square footage, dimensions, design and configuration of the strata lots and project are approximate and/or artist's interpretation only and may differ from what is shown. Final dimensions, square footage, and configuration shall be determined by the final strata plans. Final floorplans may be the mirror image of the floorplans shown above. Refer to architectural drawings. The developer reserves the right to make changes without notice to the floorplans, ceiling heights, project design, landscaping plans, appliances, specifications, and features. E.&O.E.



PLAN F | 3 BEDROOM

UNITS Indoor:

3609, 3710 - 5910 1,085 - 1,090 sq ft (approx)

Outdoor:

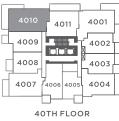
235 - 255 sq ft (approx)

2 GILMORE PLACE



LIST OF APPLIANCES:

- 1. 2 X 24" Integrated Blomberg Fridge
- 2. 30" Fulgor Milano 5 Burner Gas Cooktop
- 3. 30" Faber Cristal Hoodfan
- 4. 30" Fulgor Milano Convection Wall Oven
- 5. Panasonic Microwave
- 6. Integrated Blomberg Dishwasher
- 7. Sink Disposal
- 8. High-Efficiency Full Size Whirlpool Washer and Dryer
- 9. Pantry



3711

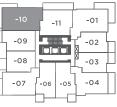
3706 3705

37TH FLOOR

3709

3708

3707





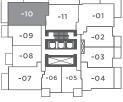
3701

3702

3703

3704





38TH - 39TH FLOOR

The floorplans, square footage, dimensions, design and configuration of the strata lots and project are approximate and/or artist's interpretation only and may differ from what is shown. Final dimensions, square footage, and configuration shall be determined by the final strata plans. Final floorplans may be the mirror image of the floorplans shown above. Refer to architectural drawings. The developer reserves the right to make changes without notice to the floorplans, ceiling heights, project design, landscaping plans, appliances, specifications, and features. E.&O.E.







- 1. Central, Vancouver
- 2. The Mark, Vancouver
- 3. Suter Brook Village, Port Moody
- 4. Evelyn, West Vancouver
- 5. CentreView, North Vancouver
- 6. Westlake Village, Toronto
- 7. Level Furnished Living, Los Angeles

MORE EXPERIENCE

The Onni Group is one of North America's leading private real estate developers, with extensive experience designing, developing, building and managing innovative projects. As a fully integrated company that directly oversees every step in the development process, Onni has built over 12,000 homes. In addition, the company owns and manages more than 9.7 million square feet of commercial property, over 6,200 rental apartment units, and has an additional 10 million square feet in various stages of development. With offices in Vancouver, Toronto, Chicago, Los Angeles, Seattle, Phoenix and Mexico, Onni continues to expand and diversify into new markets throughout North America.



604.488.8986 | ONNI.COM

Developer reserves the right to make modifications to building design, specifications, features and floorplans without notification. All renderings and illustrations reflect the artist's interpretation of the project only and may differ from the final product. E.&O.E.